Killeen Independent School District Maxdale Elementary School 2023-2024 Formative Review with Notes



Mission Statement

We will teach expertly to ensure all students learn at high levels.

Vision

As a high-functioning professional learning community, Maxdale Elementary will lead the way in preparing our students to be FUTURE-READY!

Our Big Hairy Audacious Goal (BHAG):

Academic

We make **NO EXCUSES**. We are committed to creating a school that knows **NO LIMITS** to the success of our student.

Every student without exception will be proficient or advanced in all subjects.

Life-Ready Skills

We will empower our students with life-ready skills for success both now and in the future: communication, creativity, critical thinking, collaboration, growth mindset, goal-setting

Value Statement

We will empower our students with life-ready skills for success both now and in the future: communication, creativity, critical thinking, collaboration, growth mindset, and goal-setting.

Table of Contents

j	oals	4
	Goal 1: Killeen ISD will provide relevant, rigorous, and engaging learning opportunities to achieve academic success and graduate future-ready students.	5
	Goal 2: Killeen ISD will recruit, retain, and develop highly qualified staff by providing professional growth opportunities and supporting employee wellness and self-care.	30
	Goal 3: Killeen ISD will engage in transparent, timely communication with all stakeholders to build positive, supportive relationships with the community.	32
	Goal 4: Killeen ISD will meet the social emotional needs of all students by fostering resilient relationships and providing a safe and healthy learning environment.	35
	Goal 5: Killeen ISD will efficiently manage and allocate district resources to maximize student learning opportunities	41

Goals

Goal 1: Killeen ISD will provide relevant, rigorous, and engaging learning opportunities to achieve academic success and graduate future-ready students.

Performance Objective 1: By the end of the 2023-24 school year, a minimum of 80% of learners will score Approaches or Above on the Reading STAAR; 50% or more will score Meets; 70% or more will score Average to Above on EOY MAP Reading; and 70% or more will meet On Track standard on EOY CIRCLE.

By the end of the 2023-24 school year, 75% of learners at each grade level will write at a Score Point 4 or above on the EOY Writing benchmark.

Evaluation Data Sources: Reading Language Arts STAAR, constructed response samples, performance assessments, content area writings, reading response journals, writing benchmarks, monthly writing samples, common assessments, and PK-1 performance assessments, Universal Screeners including MAP and CIRCLE, writing process compositions

Strategy 1 Details		Reviews
Strategy 1: Teaching and Learning: Collaborative teacher teams and learning leaders will move through the phases of the CWC-Collaborative Work Cycle/unit planning process to address the four +1 critical questions/6 exceptional NEU systems. Teachers in grades 3rd-5th will plan for making intentional connections to concepts of study and how concept will be assessed on the STAAR. Strategy's Expected Result/Impact: Summative assessments show proficiency to mastery of	Nov 40%	November Evidence of Progress
essential standards. More students will read on grade level and reach the Meets level on STAAR Measurement Tool: CWC/UPP Artifacts posted in Schoology Staff Responsible for Monitoring: Classroom Teacher	Jan 60%	January Evidence of Progress
Administration CIS	Mar	March Evidence of Progress
Learning Leaders	June	June Evidence of Progress
Title I: 2.4, 2.6 - TEA Priorities: Build a foundation of reading and math - ESF Levers: Lever 1: Strong School Leadership and Planning, Lever 5: Effective Instruction Problem Statements: Student Learning 1, 2, 3, 7, 9		

Strategy 2 Details		Reviews
Strategy 2: Teaching & Learning: Learners have a dedicated 120-minute block of time for literacy instruction to include foundational reading skills, comprehension through the big six skills, vocabulary development, writing, and grammar. Provide teachers with quality, themed Books of the Month to support instruction for essential reading and writing standards and Big Six Thinking Strategies. Strategy's Expected Result/Impact: Summative assessments show proficiency to mastery of essential standards. More students will read and write on grade level and reach the Meets level on STAAR Measurement Tools: Master and daily schedules; Vocabulary Instruction Protocol assessment Staff Responsible for Monitoring: Classroom Teacher Administration CIS Learning Leaders Title I: 2.4, 2.5, 2.6 - TEA Priorities: Build a foundation of reading and math - ESF Levers: Lever 5: Effective Instruction Problem Statements: Student Learning 1, 2, 3, 7, 9, 11	Nov 40% Jan 65% Mar June	November Evidence of Progress January Evidence of Progress March Evidence of Progress June Evidence of Progress

Strategy 3 Details		Reviews
Strategy 3: Teaching & Learning: Learners receive instruction through the best instructional literacy practice and Gradual Release of Responsibility (GRR). Instruction will be supported through supplementary online reading programs including MyOn. Strategy's Expected Result/Impact: Summative assessments show proficiency to mastery of essential standards. Students become proficient readers as teachers become more masterful in their use of research-based	Nov 40% Jan	November Evidence of Progress January Evidence of Progress
instructional practices. Measurement Tools: Teacher Observation & Coaching Walkthrough Documentation; Teacher Self-Assessment Continuums (GRR, NGBL), teacher lesson plans	65%	•
Staff Responsible for Monitoring: Classroom Teacher	Mar	March Evidence of Progress
CIS Administration Learning Leaders	June	June Evidence of Progress
Title I: 2.4, 2.6 - TEA Priorities: Build a foundation of reading and math - ESF Levers: Lever 5: Effective Instruction Problem Statements: Student Learning 2, 3, 7		

Strategy 4 Details		Reviews
Strategy 4: Teaching & Learning: Learners will use High Quality Instructional Materials to explore both fiction and non-fiction text during shared reading, collaborative learning, small group reading and writing instruction, and independent reading. Strategy's Expected Result/Impact: Summative assessments show proficiency to mastery of essential standards. More students will read on grade level.	Nov 35%	November Evidence of Progress
Measurement Tool: Online Program Reports; Reading Skills Trackers, reading profiles/levels Staff Responsible for Monitoring: Classroom Teacher CIS Administration Learning Leaders	Jan 65% Mar	January Evidence of Progress March Evidence of Progress
Title I: 2.4, 2.6 - TEA Priorities: Build a foundation of reading and math, Improve low-performing schools - ESF Levers: Lever 4: High-Quality Instructional Materials and Assessments, Lever 5: Effective Instruction Problem Statements: Student Learning 2, 3, 7, 9	June	June Evidence of Progress

Strategy 5 Details		Reviews
Strategy 5: Teaching & Learning: ELL teachers and ELL assistant will collaborate with classroom teachers to address students' language needs in relation to the ELPS. Students will utilize online reading programs and software in support of their language development in the areas of reading, speaking, listening, writing, vocabulary, and critical thinking skills. Strategy's Expected Result/Impact: ELL learners will progress in their English language skills.	35%	November Evidence of Progress
converge of Empression and Empress Education with progress in view English imagings similar	Jan	January Evidence of Progress
Measurement Tool: ELL Learning Plan monitoring, TELPAS, common assessments, Reading		
Essential Skills Trackers	60%	
Staff Responsible for Monitoring: Classroom Teacher		
ELL Teachers-Assistant CIS	Mar	March Evidence of Progress
Administration		S
Learning Leaders	June	June Evidence of Progress
Title I:		
2.4, 2.6		
- TEA Priorities:		
Build a foundation of reading and math		
- ESF Levers:		
Lever 5: Effective Instruction		
Problem Statements: Student Learning 1, 2, 3, 7		

Strategy 6 Details		Reviews
Strategy 6: Teaching & Learning: Librarian and library assistant will foster literacy development through whole group and collaborative learning involving library/research skills, STEAM experiences, classroom curriculum support, and life-ready skills including communication, collaboration, critical thinking, creativity. Writing including book reviews and responsive writing will be incorporated. Learners will further engage with literature through library Book Fairs, author visits, literacy initiatives, Bluebonnet Books, and Battle of the Books. Strategy's Expected Result/Impact: Students utilize library as a resource for research and development of 21st century skills	Nov 10% Jan 65%	November Evidence of Progress January Evidence of Progress
Measurement Tool: Library Experience/Walkthrough Tool	Mar	March Evidence of Progress
Staff Responsible for Monitoring: Librarian Principal	June	June Evidence of Progress
Title I: 2.4, 2.5 - TEA Priorities: Build a foundation of reading and math - ESF Levers: Lever 4: High-Quality Instructional Materials and Assessments, Lever 5: Effective Instruction Problem Statements: Student Learning 1, 2, 3, 7, 9		
Strategy 7 Details		Reviews
Strategy 7: Teaching and Learning: Learners demonstrating high levels of achievement will be screened for the Gifted and Talented program. GT students will participate in enrichment experiences including TPSP project. Strategy's Expected Result/Impact: Increase identification of GT students Provide opportunities for GT students to interact with intellectual peers	Nov 40% Jan	November Evidence of Progress January Evidence of Progress
Staff Responsible for Monitoring: Campus Instructional Specialist Gifted and Talented Teachers Administration	65%	omany Evidence of Frogress
Title I: 2.4, 2.5, 2.6	Mar	March Evidence of Progress
- TEA Priorities: Build a foundation of reading and math - ESF Levers: Lever 4: High-Quality Instructional Materials and Assessments, Lever 5: Effective Instruction Problem Statements: Demographics 1	June	June Evidence of Progress

Strategy 8 Details		Reviews
Strategy 8: Data and Assessment: As assessment-capable visible learners, students will be introduced to essential literacy standards for the year, be provided success criteria, self-assess progress, and set growth goals with action steps. Strategy's Expected Result/Impact: Learners will be active participants in their learning.	Nov 40%	November Evidence of Progress
Measurement Tool: Unit Introduction Protocol through lesson plans, Reading Skills Trackers & Goal-Setting Staff Responsible for Monitoring: Classroom Teacher CIS Interventionists Learning Leaders	Jan 65% Mar	January Evidence of Progress March Evidence of Progress
Title I: 2.4, 2.6 - TEA Priorities: Build a foundation of reading and math - ESF Levers: Lever 5: Effective Instruction Problem Statements: Student Learning 1, 2, 3, 7, 9	June	June Evidence of Progress

Strategy 9 Details		Reviews
Strategy 9: Data and Assessment: Common literacy assessments will be analyzed by teachers and learning leaders using the data analysis protocol to inform instruction, identify students' progress as writers/users of language, determine learner needs, and set goals for language and writing. Common writings to include selected constructed responses and mid- and end-of-year writing samples will be collected and evaluated using the standard writing rubrics. Students will use writing process folders to keep works in progress,	Nov 40%	November Evidence of Progress
writing resources, and finished works. Strategy's Expected Result/Impact: Teachers will be able to make instructional adjustments to target learners' writing needs. Improved writing proficiency	Jan 65%	January Evidence of Progress
Measurement Tool: Common assessments, Data Analysis Protocol	Mar	March Evidence of Progress
Staff Responsible for Monitoring: Classroom Teacher CIS Administration Learning Leaders	June	June Evidence of Progress
Title I: 2.4, 2.6 - TEA Priorities: Build a foundation of reading and math - ESF Levers: Lever 4: High-Quality Instructional Materials and Assessments, Lever 5: Effective Instruction Problem Statements: Student Learning 1, 2, 7, 9		

Strategy 10 Details		Reviews
Strategy 10: Data and Assessment: Grade levels will set EOY reading performance goals, identify benchmark levels during the year, monitor growth towards goal, and make needed instructional adjustments. Kindergarten learners reading at an independent level are administered Fountas & Pinnell assessments by the end of the first semester up to a level B or higher.	Nov 35%	November Evidence of Progress
Strategy's Expected Result/Impact: Learners will receive instruction according to their reading readiness.	Jan	January Evidence of Progress
Measurement Tool: F&P Assessment data	65%	
Staff Responsible for Monitoring: Classroom Teacher CIS		
Administration	Mar	March Evidence of Progress
Title I: 2.4, 2.6 - TEA Priorities: Build a foundation of reading and math, Improve low-performing schools - ESF Levers:	June	June Evidence of Progress
Lever 5: Effective Instruction		
Problem Statements: Student Learning 2, 3, 7, 9		

Strategy 11 Details		Reviews
Strategy 11: Intervention: Learners utilize comprehensive and targeted intervention measures to develop literacy skills. Learners receive additional targeted intervention for "Not Yet" essential standards and development of foundational reading skills as indicated by common assessment and universal screening data. Learners in need of Tier 2-3 support will be referred to the RTIC in accordance with referral guidelines.	Nov 40%	November Evidence of Progress
Strategy's Expected Result/Impact: Common assessments show proficiency to mastery of essential standards. More students will read on grade level. Improved writing proficiency as teaching and learning is targeted on learner needs	Jan 65%	January Evidence of Progress
Measurement Tool: Intervention Progress Monitoring reports, RTI documentation Staff Responsible for Monitoring: Classroom Teachers	Mar	March Evidence of Progress
Support Staff		<u> </u>
Instructional Assistants	June	June Evidence of Progress
CIS		
Administration		
Learning Leaders		
Title I:		
2.4, 2.6		
- TEA Priorities:		
Build a foundation of reading and math, Improve low-performing schools		
- ESF Levers:		
Lever 5: Effective Instruction		
Problem Statements: Student Learning 1, 2, 3, 7, 9		

Strategy 12 Details		Reviews
Strategy 12: Teaching and Learning: Opportunities for written and oral communication will be incorporated into daily learning. Content area writing will be planned in connection with all core subjects. Sentence Levels and a process for movement through the levels will be defined and emphasis will be placed on writing of solid paragraphs with main idea and supporting detail sentences Strategy's Expected Result/Impact: Improved writing proficiency Measurement Tool: Teacher Observation & Coaching Walkthrough Documentation, writing assessments, Levels of Sentences continuum Staff Responsible for Monitoring: Classroom Teachers ELAR Committee CIS Learning Leaders Title I: 2.4, 2.6 Problem Statements: Student Learning 1, 2, 7	Nov 35% Jan 60% Mar June	November Evidence of Progress January Evidence of Progress March Evidence of Progress June Evidence of Progress
Strategy 13 Details		Reviews
Strategy 13: Intervention: Learners will receive additional time and support from teachers and learning leaders during the LEARN Center morning and after-school academy, intervention hour, and ZAP Lab. Strategy's Expected Result/Impact: Contribute to learners' proficiency/mastery of ELA standards. Measurement Tools: Lab and tutoring documentation; assessment scores Staff Responsible for Monitoring: Classroom Teachers CIS Learning Leaders Title I: 2.4, 2.5, 2.6 - TEA Priorities: Build a foundation of reading and math, Improve low-performing schools - ESF Levers: Lever 1: Strong School Leadership and Planning, Lever 2: Strategic Staffing, Lever 5: Effective Instruction Problem Statements: Student Learning 1, 2, 3, 4, 5, 6, 7	Nov 30% Jan 60% Mar June	November Evidence of Progress January Evidence of Progress March Evidence of Progress June Evidence of Progress

Strategy 14 Details		Reviews
Strategy 14: Students will have opportunities to engage in additional learning experiences that incorporate core content standards and life-ready skills. Experiences include grade level traditions, field-based instruction, family learning nights, clubs, and college experience days. Strategy's Expected Result/Impact: Increased ELAR learning through application and real-world connections with ELAR concepts	Nov 35%	November Evidence of Progress
Measurement Tool: assessment scores, learner feedback tools such as surveys and post-assessment reflections Staff Responsible for Monitoring: Classroom Teachers ELAR Committee CIS Learning Leaders	Jan 60% Mar	January Evidence of Progress March Evidence of Progress
Title I: 2.4, 2.5, 2.6 - TEA Priorities: Connect high school to career and college, Improve low-performing schools - ESF Levers: Lever 3: Positive School Culture, Lever 4: High-Quality Instructional Materials and Assessments, Lever 5: Effective Instruction Problem Statements: Demographics 2 - Student Learning 1, 2, 3, 4, 5, 9, 10	June	June Evidence of Progress

Goal 1: Killeen ISD will provide relevant, rigorous, and engaging learning opportunities to achieve academic success and graduate future-ready students.

Performance Objective 2: By the end of the 2023-24 school year, a minimum of 75% of learners will score Approaches or Above on the Math STAAR; 35% or more will score Meets; 70% or more will score Average to Above on EOY MAP Math; and 90% or more will meet On Level standard on EOY CIRCLE.

Evaluation Data Sources: Math STAAR, Universal Screeners including MAP and CIRCLE, unit assessments, and PK-1 performance assessments

Strategy 1 Details		Reviews
Strategy 1: Teaching and Learning: Collaborative teacher teams and learning leaders will move through the phases of the CWC-Collaborative Work Cycle/unit planning process to address the four +1 critical questions/6 exceptional NEU systems. Teachers in grades 3rd-5th will plan for making intentional connections to concepts of study and how concept will be assessed on the STAAR. Strategy's Expected Result/Impact: Summative assessments show proficiency to mastery of essential standards. More students will reach the Meets level on STAAR Measurement Tool: CWC Artifacts posted in Schoology Staff Responsible for Monitoring: Principal Assistant Principals	Nov 40% Jan 65%	November Evidence of Progress January Evidence of Progress
CIS	Mar	March Evidence of Progress
Learning Leaders	June	June Evidence of Progress
Title I: 2.4, 2.6 - TEA Priorities: Build a foundation of reading and math, Improve low-performing schools - ESF Levers: Lever 1: Strong School Leadership and Planning, Lever 5: Effective Instruction Problem Statements: Student Learning 5, 6, 9		

Strategy 2 Details		Reviews	
Strategy 2: Teaching & Learning: Learners have a 90-minute block for math instruction, including LoneStar Math in grades 2nd-5th, dedicated problem-solving time, and numeracy routines. The big six thinking strategies will be connected throughout math instruction. Strategy's Expected Result/Impact: Summative assessments show proficiency to mastery of essential standards.	Nov 40%	November Evidence of Progress	
Measurement Tools: Master and daily schedules Staff Responsible for Monitoring: Classroom Teacher CIS Interventionists	Jan 65% Mar	January Evidence of Progress March Evidence of Progress	
Title I: 2.4, 2.5, 2.6 - TEA Priorities: Build a foundation of reading and math, Improve low-performing schools - ESF Levers: Lever 5: Effective Instruction Problem Statements: Student Learning 5, 6, 9	June	June Evidence of Progress	

Strategy 3 Details		Reviews
Strategy 3: Teaching and Learning: Learners receive math instruction through the Guided Math framework and use of the Gradual Release of Responsibility, where learners engage with daily math talks and dedicated problem-solving time using Math Model Drawing/strip diagrams (grades 1-5), Math Talk/number bonds (Grades PK-1), Notice and Wonder ([K-5), and the problem-solving attack model (PK-5). Learners will learn the essential math standards through engaging, robust learning experiences at varying depths of	Nov 40%	November Evidence of Progress
knowledge.	Jan	January Evidence of Progress
Strategy's Expected Result/Impact: Contribute to learner mastery of essential math standards through training teachers in best instructional math practices.	65%	
Measurement Tool: Teacher Observation & Coaching Walkthrough Documentation; Teacher Self-Assessment Continuums (GRR, guided math)	Mar	March Evidence of Progress
Staff Responsible for Monitoring: Classroom Teacher CIS	June	June Evidence of Progress
Interventionists		
Learning Leaders		
Title I:		
2.4, 2.6		
- TEA Priorities:		
Build a foundation of reading and math, Improve low-performing schools		
- ESF Levers:		
Lever 4: High-Quality Instructional Materials and Assessments, Lever 5: Effective Instruction - Additional Targeted Support Strategy		
Problem Statements: Student Learning 5, 6, 9		

Strategy 4 Details		Reviews
Strategy 4: Teaching & Learning: Learners grades 3-5 will gain multiplication fact fluency and mastery specifically the 36 multiplication math facts through a common mastery tool. Working with teachers and parents, learners will practice, track progress, and set goals for mastering multiplication facts. Learners in grades 1-2 will focus on addition fact fluency. Strategy's Expected Result/Impact: Support building of foundational math skills. Measurement Tool: Fact Fluency Checks, 36 Multiplication Facts Mastery Template Staff Responsible for Monitoring: Classroom Teacher CIS Interventionists Learning Leaders Title I: 2.4, 2.6 - TEA Priorities: Build a foundation of reading and math, Improve low-performing schools - ESF Levers: Lever 4: High-Quality Instructional Materials and Assessments, Lever 5: Effective Instruction Problem Statements: Student Learning 5, 6	Jan 65% Mar June	November Evidence of Progress January Evidence of Progress March Evidence of Progress June Evidence of Progress
Strategy 5 Details		Reviews
Strategy 5: Data and Assessment: As assessment-capable visible learners, learners will be introduced to essential mathematics standards for the year, be provided success criteria, reflect on progress through student progress trackers, and set growth goals with action steps. Strategy's Expected Result/Impact: Contribute to learners' proficiency/mastery of math standards. Staff Responsible for Monitoring: Classroom Teacher CIS Interventionists Learning Leaders	Nov 25% Jan 60%	November Evidence of Progress January Evidence of Progress
Title I: 2.4, 2.6	Mar	March Evidence of Progress

Strategy 6 Details		Reviews
Strategy 6: Data and Assessment: Common assessments and quarterly benchmarks will be analyzed by teachers and learning leaders using the data analysis protocol to inform instruction and determine learner needs. Strategy's Expected Result/Impact: Teachers will be able to make instructional adjustments to target learners' needs, contributing to learners' proficiency/mastery of math standards.	Nov 40%	November Evidence of Progress
Measurement Tool: Common assessments, Data Analysis Protocol Staff Responsible for Monitoring: Classroom Teacher CIS Math Coach	Jan 65% Mar	January Evidence of Progress March Evidence of Progress
Administration Title I: 2.4, 2.6	June	June Evidence of Progress
- TEA Priorities: Build a foundation of reading and math, Improve low-performing schools - ESF Levers: Lever 1: Strong School Leadership and Planning, Lever 4: High-Quality Instructional Materials and Assessments, Lever 5: Effective Instruction		
Problem Statements: Student Learning 5, 6, 7, 9		

Strategy 7 Details		Reviews
Strategy 7: Intervention: Learners utilize comprehensive and targeted intervention measures to develop math skills. Learners receive additional targeted intervention for "Not Yet" essential standards and development of foundational math skills as indicated by common assessment and universal screening data. Learners in need of Tier 2-3 support will be referred to the RTIC in accordance with referral guidelines. Essential math standards will be spiraled through learning stations and the daily problem-solving block. Strategy's Expected Result/Impact: Contribute to learners' proficiency/mastery of math standards as teaching is targeted on learner needs Measurement Tool: Intervention Progress Monitoring reports; RTI documentation Staff Responsible for Monitoring: Classroom Teacher CIS Interventionists Learning Leaders	Nov 40% Jan 65% Mar June	November Evidence of Progress January Evidence of Progress March Evidence of Progress June Evidence of Progress
Title I: 2.4, 2.5, 2.6 - TEA Priorities: Build a foundation of reading and math, Improve low-performing schools - ESF Levers: Lever 4: High-Quality Instructional Materials and Assessments, Lever 5: Effective Instruction Problem Statements: Student Learning 5, 6, 9		

Strategy 8 Details		Reviews
Strategy 8: Intervention: Learners will be supported in their math, ELAR, and science learning through the campus interventionists who will collaborate with teachers and support staff to provide intervention and remediation for learners. Instructional assistants will support learners in need of additional time and support with essential math, science, and ELAR standards. Strategy's Expected Result/Impact: Contribute to learners' proficiency/mastery of math standards. Measurement Tool: Intervention Logs and Communication sheets Staff Responsible for Monitoring: Interventionist CIS Interventionists Learning Leaders Title I: 2.4, 2.5, 2.6 - TEA Priorities: Build a foundation of reading and math, Improve low-performing schools - ESF Levers: Lever 4: High-Quality Instructional Materials and Assessments, Lever 5: Effective Instruction	Nov 40% Jan 65% Mar June	November Evidence of Progress January Evidence of Progress March Evidence of Progress June Evidence of Progress
Problem Statements: Student Learning 1, 2, 3, 4, 5, 6, 7		
Strategy 9 Details		Reviews
Strategy 9: Intervention: An After School Learning Academy will be established to provide tutoring and instructional support to students in need of additional time and attention for learning. Morning support will also be provided. Strategy's Expected Result/Impact: Contribute to learners' proficiency/mastery of math standards.	Nov 25%	November Evidence of Progress
Measurement Tool: Tutoring assignment and participation documentation, Assessment Data Staff Responsible for Monitoring: Classroom Teachers CIS Interventionists Learning Leaders	Jan 65%	January Evidence of Progress
	Mar	March Evidence of Progress
Title I: 2.4, 2.5, 2.6 - TEA Priorities: Build a foundation of reading and math, Improve low-performing schools - ESF Levers: Lever 4: High-Quality Instructional Materials and Assessments, Lever 5: Effective Instruction Problem Statements: Student Learning 1, 2, 4, 5	June	June Evidence of Progress

Strategy 10 Details		Reviews
Strategy 10: Intervention and Extension: Learners will have opportunities to engage in additional math learning experiences including Math Olympics, field-based instruction, family math nights, and clubs, and college experience days. Strategy's Expected Result/Impact: Increased math learning through application and real-world connections with math concepts Measurement Tool: assessment scores, learner feedback tools such as surveys and post-reflections Staff Responsible for Monitoring: Classroom Teachers Math Committee CIS Learning Leaders Title I: 2.4, 2.5, 2.6 - TEA Priorities: Build a foundation of reading and math, Connect high school to career and college, Improve low-performing schools - ESF Levers: Lever 3: Positive School Culture, Lever 5: Effective Instruction Problem Statements: Student Learning 5, 6, 9	Nov 30% Jan 65% Mar June	November Evidence of Progress January Evidence of Progress March Evidence of Progress June Evidence of Progress
Strategy 11 Details		Reviews
Strategy 11: Teaching & Learning: Learners will be supported in their learning of essential mathematics standards through the use of online learning resources, including Stemscopes Math and Flocabulary. Strategy's Expected Result/Impact: Summative assessments show proficiency to mastery of essential standards and mathematics vocabulary Measurement Tools: online program reports Staff Responsible for Monitoring: Classroom Teachers CIS Learning Leaders	Nov 40% Jan 60%	November Evidence of Progress January Evidence of Progress
Title I: 2.4, 2.6 - TEA Priorities: Build a foundation of reading and math, Improve low-performing schools Problem Statements: Student Learning 5, 6	Mar June	March Evidence of Progress June Evidence of Progress

X Discontinue

Continue/Modify

100% Accomplished

% No Progress

Goal 1: Killeen ISD will provide relevant, rigorous, and engaging learning opportunities to achieve academic success and graduate future-ready students.

Performance Objective 3: By the end of the 2023-24 school year, a minimum of 60% of learners will score Approaches or Above on the Science STAAR; 20% or more will score Meets; 70% or more will score Average to Above on EOY MAP Science.

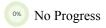
Evaluation Data Sources: Science STAAR, MAP General Science, common assessments, and PK-1 performance assessments

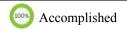
Strategy 1 Details		Reviews
Strategy 1: Teaching and Learning: Collaborative teacher teams and learning leaders will move through the phases of the CWC-Collaborative Work Cycle/unit planning process to address the four +1 critical questions/6 exceptional NEU systems. Teachers in grades 3rd-5th will plan for making intentional connections to concepts of study and how concept will be assessed on the STAAR. Strategy's Expected Result/Impact: Addresses Domain 1 need: 12% to 21% Overall Meets in Science Summative assessments show proficiency to mastery of essential standards. More students will reach the Meets level on STAAR Measurement Tool: CWC Artifacts posted in Schoology Staff Responsible for Monitoring: Principal Assistant Principals CIS Learning Leaders	Nov 40% Jan 65% Mar June	November Evidence of Progress January Evidence of Progress March Evidence of Progress June Evidence of Progress
Title I: 2.4, 2.6 - TEA Priorities: Recruit, support, retain teachers and principals, Improve low-performing schools - ESF Levers: Lever 1: Strong School Leadership and Planning, Lever 5: Effective Instruction Problem Statements: Student Learning 4		

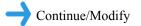
Strategy 2 Details		Reviews
Strategy 2: Teaching and Learning: Learners in PK-5 will engage in hands-on learning experiences for the essential science standards using scientific inquiry/method: identifying/formulating a scientific question, forming hypotheses, conducting investigations, collecting/reporting data, and summarizing conclusions, with an emphasis on students' use of academic science vocabulary. A campus-wide science investigation template will be implemented for both primary and intermediate levels. The big six thinking strategies will	Nov 35%	November Evidence of Progress
be connected throughout science instruction.	Jan	January Evidence of Progress
Strategy's Expected Result/Impact: Increase learners' understanding of science concepts Measurement Tool: Science Inquiry/Method templates, essential science vocabulary assessments	50%	, s
Staff Responsible for Monitoring: Classroom Teacher		
CIS	Mar	March Evidence of Progress
Learning Leaders	June	June Evidence of Progress
Title I:		
2.4, 2.5, 2.6		
- TEA Priorities:		
Improve low-performing schools		
- ESF Levers:		
Lever 5: Effective Instruction		
Problem Statements: Student Learning 4		

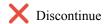
	Reviews
Nov 40%	November Evidence of Progress
Jan 65%	January Evidence of Progress
Mar	March Evidence of Progress
June	June Evidence of Progress
	Reviews
Nov 40%	November Evidence of Progress
Jan	January Evidence of Progress
65%	
Mar	March Evidence of Progress
	S
Turns	Inno Endones of Ducanos
June	June Evidence of Progress
	40% Jan 65% Mar June Nov 40% Jan 65%

Strategy 5 Details		Reviews
Strategy 5: Data and Assessment: Common assessments and benchmarks will be administered over essential science standards and essential science vocabulary. Assessments will include objective questions, performance tasks and open-ended questions to measure students' knowledge. Essential science vocabulary will be targeted as part of science instruction and prominently displayed throughout campus. Strategy's Expected Result/Impact: Accountability for learning of essential science standards	Nov 15%	November Evidence of Progress
Measurement Tools: common assessment scores/data analysis protocol Staff Responsible for Monitoring: Classroom Teacher Support Staff Administration	Jan 40%	January Evidence of Progress
	Mar	March Evidence of Progress
Title I: 2.4, 2.6 - TEA Priorities: Improve low-performing schools - ESF Levers: Lever 4: High-Quality Instructional Materials and Assessments, Lever 5: Effective Instruction Problem Statements: Student Learning 4	June	June Evidence of Progress
Strategy 6 Details		Reviews
Strategy 6: Intervention and Extension: Learners will have opportunities to engage in additional science learning experiences including science fairs, family science nights, and clubs, college experience days, and field-based instruction to allow students to make real-world, hands-on connections to academic concepts. Field based instruction locations will be chosen based on their ability to teach and reinforce concepts that are difficult to replicate in the classroom setting.	Nov 30%	November Evidence of Progress
Strategy's Expected Result/Impact: Increased science learning through application and real-world connections with science concepts Measurement Tool: assessment scores, learner feedback tools such as surveys and post-reflections	Jan 50%	January Evidence of Progress
Staff Responsible for Monitoring: Classroom Teachers Science Committee	Mar	March Evidence of Progress
CIS Learning Leaders	June	June Evidence of Progress
Title I: 2.4, 2.5, 2.6 - TEA Priorities: Connect high school to career and college, Improve low-performing schools - ESF Levers: Lever 5: Effective Instruction Problem Statements: Student Learning 4		









Goal 2: Killeen ISD will recruit, retain, and develop highly qualified staff by providing professional growth opportunities and supporting employee wellness and self-care.

Performance Objective 1: During 2023-2024, 100% of teachers will apply professional learning, engage in related self-assessment & reflection, and set action-oriented goals to continually improve quality of instruction and learner outcomes.

Evaluation Data Sources: eGrowe, Pro-Teacher Skill Reflections, Self-Assessment, Continuums for GRR components, Guided Math, NGBL components, Writing Workshop; Team Collaboration Reflections, student assessment results, Teacher Observation & Coaching Walkthrough Documentation

Strategy 1 Details		Reviews
Strategy 1: Teaching & Learning: Teachers and staff participate in job-embedded professional learning and professional conferences to include NEU, TESOL, TAGT, and Lead4Ward in support of high-quality instruction across the core content areas. Strategy's Expected Result/Impact: Increase teacher expertise, high-quality instruction, and academic achievement	Nov 20%	November Evidence of Progress
Measurement Tool: T-TESS evaluation, Teacher Observation & Coaching Walkthrough Documentation, assessment results Staff Responsible for Monitoring: Administration CIS Classroom Teachers	Jan 40%	January Evidence of Progress
Title I:	Mar	March Evidence of Progress
2.4, 2.6 - TEA Priorities: Recruit, support, retain teachers and principals, Build a foundation of reading and math, Improve low-performing schools - ESF Levers: Lever 1: Strong School Leadership and Planning, Lever 5: Effective Instruction Problem Statements: Demographics 1 - Student Learning 1, 2, 3, 4, 5, 6, 7, 9	June	June Evidence of Progress

Strategy 2 Details		Reviews
Strategy 2: Teaching and Learning: Teachers will utilize professional resources to deliver high-quality instruction to students. Teachers including ELL, Sped, and regular education will meet in collaborative learning teams, vertical groups, and cross-grade level learning partnerships to share their learning. Strategy's Expected Result/Impact: Increase teachers' capacity for expert instructional delivery, high-quality instruction, and academic achievement	Nov 25%	November Evidence of Progress
Measurement Tool: T-TESS evaluation, Teacher Observation & Coaching Walkthrough Documentation, assessment results Staff Responsible for Monitoring: Classroom Teacher Administration	Jan 40%	January Evidence of Progress
CIS	Mar	March Evidence of Progress
Title I: 2.4, 2.6 - TEA Priorities:	June	June Evidence of Progress
Recruit, support, retain teachers and principals, Build a foundation of reading and math, Improve low-performing schools - ESF Levers:		
Lever 1: Strong School Leadership and Planning, Lever 4: High-Quality Instructional Materials and Assessments, Lever 5: Effective Instruction		
Problem Statements: Student Learning 1, 2, 3, 4, 5, 6, 7, 9		

Goal 3: Killeen ISD will engage in transparent, timely communication with all stakeholders to build positive, supportive relationships with the community.

Performance Objective 1: By June 2024, opportunities for parents and families to engage in campus activities, including participation in events that directly impact student achievement, will increase by a minimum of 50%.

Evaluation Data Sources: Sign-in sheets for parent and family events, parent surveys

Strategy 1 Details		Reviews
Strategy 1: The Parent Liaison will assist in organizing parent and family engagement activities and events, including Tiny Tots, Parent University, family nights, volunteerism, and celebrations in order to increase the number of opportunities for parents to be engaged and connected to the learning experiences of their children. Parents/families and community members will have opportunities to support learners through active engagement during monthly Parent University sessions, PULSE Committee, SBDM Committee,	Nov 40%	November Evidence of Progress
school-wide events, and Title I meetings.	Jan	January Evidence of Progress
Strategy's Expected Result/Impact: Parents/families better-informed and equipped to support's their children's learning	50%	
Staff Responsible for Monitoring: Parent Liaison		
CIS	Man	Mauch Fridayee of Duoguese
Administration	Mar	March Evidence of Progress
Title I: 4.1, 4.2	June	June Evidence of Progress
- TEA Priorities:		
Improve low-performing schools - ESF Levers:		
Lever 3: Positive School Culture		
Problem Statements: Perceptions 1, 3		

Strategy 2 Details		Reviews
Strategy 2: A PreK/Kindergarten Roundup is held in the spring to register students for Prekindergarten/ Kindergarten. Parent conferences for all grade levels will be held in the fall and spring to communicate progress of learners and ways parents can support learning. Strategy's Expected Result/Impact: Parents will be more informed about PreK curriculum and what to expect during the PreK year Staff Responsible for Monitoring: Principal Registration Staff Title I: 4.1, 4.2 - ESF Levers: Lever 3: Positive School Culture Problem Statements: Student Learning 9 - Perceptions 1	Nov 40% Jan 60% Mar June	November Evidence of Progress January Evidence of Progress March Evidence of Progress June Evidence of Progress
Strategy 3 Details		Reviews
Strategy 3: The campus will host a parent/family engagement event for the parents of ELL students to provide families with strategies to support students' English language development. Strategy's Expected Result/Impact: Students will be supported in listening, speaking, writing, and reading at home. Staff Responsible for Monitoring: ELL Teachers CIS Administration Title I: 4.1, 4.2 - TEA Priorities: Build a foundation of reading and math - ESF Levers: Lever 3: Positive School Culture Problem Statements: Student Learning 12 - Perceptions 3	Nov 50% Jan 65% Mar June	November Evidence of Progress January Evidence of Progress March Evidence of Progress June Evidence of Progress

Strategy 4 Details		Reviews
Strategy 4: The campus will host a parent/family engagement event for the parents of gifted & talented and dyslexia students, as well as for those with interest in learning more about each program.	Nov	November Evidence of Progress
Strategy's Expected Result/Impact: Increase understanding and identification related to programs	50%	
Staff Responsible for Monitoring: CIS Administration Dyslexia Teacher	Jan	January Evidence of Progress
Title I: 4.1, 4.2 - TEA Priorities:	70%	M. J. F. J. A.D.
Improve low-performing schools	Mar	March Evidence of Progress
- ESF Levers: Lever 3: Positive School Culture	June	June Evidence of Progress
Problem Statements: Demographics 1 - Perceptions 3		
No Progress Continue/I	Modify	X Discontinue

Goal 4: Killeen ISD will meet the social emotional needs of all students by fostering resilient relationships and providing a safe and healthy learning environment.

Performance Objective 1: By June 2024, discipline referrals will decrease by at least 25% from the previous end-of-year total.

Evaluation Data Sources: Discipline Records

Character/Citizen Rewards PBIS Incentive Tracking

Strategy 1 Details		Reviews
Strategy 1: Campus will use PBIS, character education, and restorative practices to establish school-wide expectations for behavior. Through RtI, ARD, and Section 504, campus will develop behavior intervention plans for students with behavioral concerns. The campus PBIS/Safety Committee will develop practices to foster strong school-wide discipline, safety practices and attendance across grade levels.	Nov 40%	November Evidence of Progress
Strategy's Expected Result/Impact: Reduction in discipline deferrals and improved in student discipline and relationships among students and staff Staff Responsible for Monitoring: Classroom Teachers PBIS Committee Counselor	Jan 65%	January Evidence of Progress
Administration	Mar	March Evidence of Progress
Title I: 2.6 - ESF Levers: Lever 3: Positive School Culture Problem Statements: Demographics 2	June	June Evidence of Progress

Strategy 2 Details		Reviews
Strategy 2: Campus will provide rewards in connection with PBIS. Students will be recognized and celebrated through the Star Citizens luncheon and the PBIS incentive program for demonstrating character expectations, good citizenship, and classroom/school-wide expectations Strategy's Expected Result/Impact: Decrease in RtI behavior plans and discipline referrals Staff Responsible for Monitoring: PBIS Committee Counselors Administration Title I: 2.6 - ESF Levers: Lever 3: Positive School Culture Problem Statements: Demographics 2	Nov 40% Jan 60% Mar June	November Evidence of Progress January Evidence of Progress March Evidence of Progress June Evidence of Progress
Strategy 3 Details		Reviews
Strategy 3: Counselors will instruct students on positive character traits and social-emotional health as teachers and other staff reinforce good character. Life-ready skills and college awareness lessons will be reinforced during Meerkat Prep and embedded into student learning. Students will be recognized monthly as Star Citizen/Class Valedictorian in recognition of positive behavior/character and academic learning. During Parent University sessions, parents will be educated over academic, citizenship, and behavior goals and expectations. Strategy's Expected Result/Impact: Learners are intentionally prepared not only academically but behaviorally Staff Responsible for Monitoring: Counselors	Nov 40% Jan 60%	November Evidence of Progress January Evidence of Progress
Title I: 2.6, 4.2 - TEA Priorities: Improve low-performing schools - ESF Levers: Lever 3: Positive School Culture Problem Statements: Demographics 2 - Perceptions 1	Mar June	March Evidence of Progress June Evidence of Progress

Strategy 4 Details		Reviews
trategy 4: As part of the campus discipline management plan students will be educated on the meaning of ullying. Reported instances of bullying will be investigated and documented using the district bullying-eporting tool. Campus will institute practices and events to address bullying behaviors including the No clace for Hate initiative. Strategy's Expected Result/Impact: Decrease in incidences of bullying Staff Responsible for Monitoring: Classroom Teacher PBIS Committee Counselor Administration Title I: 2.6 - ESF Levers: Lever 3: Positive School Culture Problem Statements: Perceptions 1, 3	Nov 35% Jan 55% Mar June	November Evidence of Progress January Evidence of Progress March Evidence of Progress June Evidence of Progress
Strategy 5 Details		Reviews
Strategy 5: The At-Risk Counselor will further support at-risk students in their social-emotional-behavioral development to include the creation of intervention plans to support students' behavioral and academic success. Strategy's Expected Result/Impact: Students proactively supported in their social development which will positively impact student learning Staff Responsible for Monitoring: At-Risk Counselor Administration Title I: 2.6 - TEA Priorities:	Nov 35% Jan 45%	November Evidence of Progress January Evidence of Progress March Evidence of Progress
Improve low-performing schools - ESF Levers: Lever 3: Positive School Culture Problem Statements: Demographics 2 - Student Learning 10	June	June Evidence of Progress

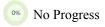
Goal 4: Killeen ISD will meet the social emotional needs of all students by fostering resilient relationships and providing a safe and healthy learning environment.


Performance Objective 2: During 2023-2024, 100% of required safety drills will be completed, and health and safety measures related to COVID-19 will be implemented and shared with staff, students, and families.


Evaluation Data Sources: Emergency Drills Log

COVID-19 Protocols

Strategy 1 Details		Reviews
Strategy 1: Campus Crisis Team and other staff will review CPI and emergency safety protocols throughout the year in order to address discipline and safe school practices. The Campus Threat Assessment Team will follow all related protocols to ensure student safety and well-being. Strategy's Expected Result/Impact: Effective response in crisis situations Staff Responsible for Monitoring: Assistant Principal Principal ESF Levers: Lever 3: Positive School Culture Problem Statements: Demographics 2 - Perceptions 1	Nov 40% Jan 60% Mar June	November Evidence of Progress January Evidence of Progress March Evidence of Progress June Evidence of Progress
Strategy 2 Details		Reviews
Strategy 2: Campus will implement safety measures in accordance with state mandates and sanitation measures in accordance with the Public Health Guide. Strategy's Expected Result/Impact: Create a safer environment for students, staff, and visitors to the campus Staff Responsible for Monitoring: Principal COVID-19 POC Assistant Principal Staff	Nov 40% Jan 65%	November Evidence of Progress January Evidence of Progress
ESF Levers: Lever 3: Positive School Culture Problem Statements: Perceptions 1	Mar June	March Evidence of Progress June Evidence of Progress









Goal 4: Killeen ISD will meet the social emotional needs of all students by fostering resilient relationships and providing a safe and healthy learning environment.

Performance Objective 3: By June 2024, K-5th grade students will receive 100% of the state-mandated minutes of physical education, a minimum of 135 minutes of moderate or vigorous structured physical activity per week.

Evaluation Data Sources: PE Master Schedule

Fitnessgram

Strategy 1 Details		Reviews
Strategy 1: K-5 students will participate in PE three days per week as well as movement through recess. Strategy's Expected Result/Impact: Support health and fitness for students Growth in Fitnessgram performance Staff Responsible for Monitoring: Principal	Nov 40%	November Evidence of Progress
Assistant Principal PE Teachers Title I: 2.5, 2.6	Jan 65%	January Evidence of Progress
- ESF Levers: Lever 3: Positive School Culture	Mar	March Evidence of Progress
Problem Statements: Perceptions 2	June	June Evidence of Progress
No Progress Continue Continue	e/Modify	X Discontinue

Goal 5: Killeen ISD will efficiently manage and allocate district resources to maximize student learning opportunities.

Performance Objective 1: During 2023-2024, 100% of PK-5 students will experience integration of technology into a core content area instruction to support mastery of essential learning standards.

Evaluation Data Sources: Purchase of Technology equipment Technology Integration evident in Lesson Plans

Lab Schedule

	Reviews
Nov 25%	November Evidence of Progress
Jan 45%	January Evidence of Progress
Mar	March Evidence of Progress
June	June Evidence of Progress
	25% Jan 45% Mar

Strategy 2 Details		Reviews
Strategy 2: Students will engage with a typing program to build their keyboarding skills. They will also learn digital literacy to include engagement with word processing, spreadsheets, and coding. Strategy's Expected Result/Impact: Prepare students to more successfully during online testing, including STAAR.	Nov 40%	November Evidence of Progress
Staff Responsible for Monitoring: Campus Technologist Principal Assistant Principal Classroom teachers	Jan 60%	January Evidence of Progress
Title I: 2.4, 2.6	Mar	March Evidence of Progress
- TEA Priorities: Build a foundation of reading and math - ESF Levers: Lever 5: Effective Instruction	June	June Evidence of Progress
Problem Statements: School Processes & Programs 2		
No Progress Continue	/Modify	X Discontinue